



© Elite Homes NSW Pty Ltd
Contents of this document shall not be copied without the written
consent of Elite Homes NSW Pty Ltd.
Figured dimensions to be used in preference to scale readings. All
work to be carried out from written dimensions only. Builder to
confirm measurements on site prior to commencing works. Any
discrepancies in to plans are to be reported to Elite Homes for
correction. Client should undertake their own review of the plans to
ensure details are correct.

Elite Homes NSW Pty. Ltd.

Email: scott@eliteadditions.com.au

ELITE HOMES NSW

Client Approval:

Client's Signature:

Preliminary Concept Sketch Only:

This plan is an indicative sketch plan only and is subject to local council regulations & requirements. This is based on preliminary information between KJM Homes, Builder & Client.

It is not to be used for construction or any other purpose other then quoting information by builder.

Site Address: -- Avenue NSW, -Drawing Status **Concept Plans**

Client: -

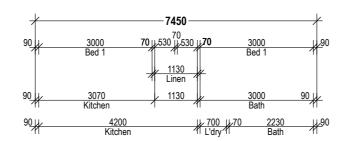
Ref: Plot Date Drawn By KJM2019-000 KJM Homes 9/11/19

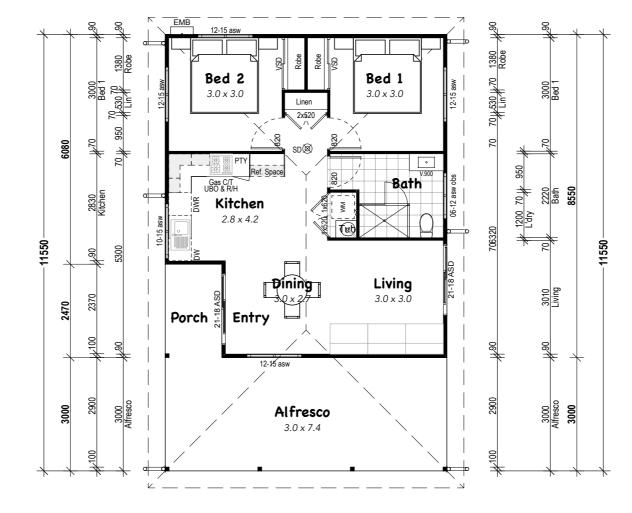
Concept - 3D

Layout ID Revision

1

Design: The Melaleuca





5950

7450

Floor Areas

26.1

60.0

86.1 m²

Carport

Living

© Elite Homes NSW Pty Ltd
Contents of this document shall not be copied without the written
consent of Elite Homes NSW Pty Ltd.
Figured dimensions to be used in preference to scale readings. All
work to be carried out from written dimensions only. Builder to
confirm measurements on site prior to commencing works. Any
discrepancies in to plans are to be reported to Elite Homes for
correction. Client should undertake their own review of the plans to correction. Client should undertake their own review of the plans to ensure details are correct. Elite Homes NSW Pty. Ltd. Email: scott@eliteadditions.com.au Mob: 0433 765 885

ELITE HOMES NSW ELITE QUALITY

Client Approval: Client's Signature:

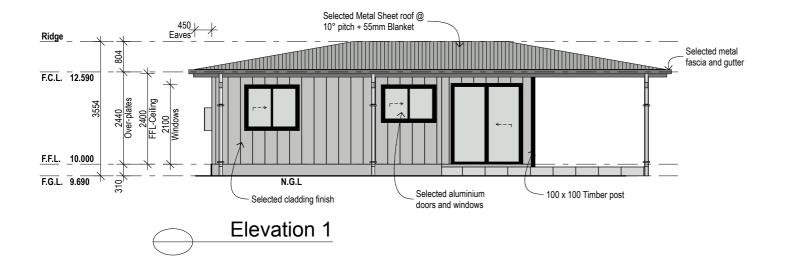
Elevations

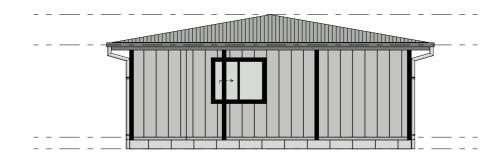
1500

Preliminary Concept Sketch Only:

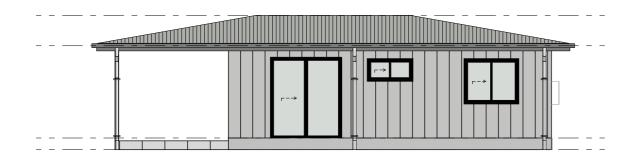
This plan is an indicative sketch plan only and is subject to local council regulations & requirements. This is based on preliminary information between KJM Homes, Builder & Client. It is not to be used for construction or any other purpose other then quoting information by builder.

Client: -	Drawn By KJM Homes	Ref: KJM2019-000	Plot Date 9/11/19
Site Address: Avenue - NSW, -	Detailed floorplan		
Concept Plans	Layout ID	Scale	Revision 1

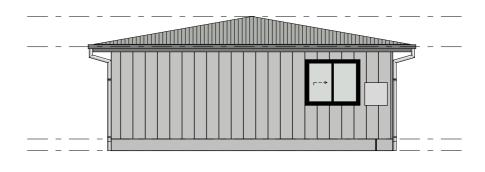




Elevation 2



Elevation 3



Elevation 4

© Elite Homes NSW Pty Ltd
Contents of this document shall not be copied without the written
consent of Elite Homes NSW Pty Ltd.
Figured dimensions to be used in preference to scale readings. All
work to be carried out from written dimensions only. Builder to
confirm measurements on site prior to commencing works. Any
discrepancies in to plans are to be reported to Elite Homes for
correction. Client should undertake their own review of the plans to correction. Client should undertake their own review of the plans to ensure details are correct. Elite Homes NSW Pty. Ltd. Email: scott@eliteadditions.com.au Mob: 0433 765 885

ELITE HOMES NSW ELITE QUALITY

Client Approval:

Client's Signature:

Preliminary Concept Sketch Only:

This plan is an indicative sketch plan only and is subject to local council regulations & requirements. This is based on preliminary information between KJM Homes, Builder & Client.

Drawing Status It is not to be used for construction or any other purpose other then quoting information by builder.

Client: -

Site Address: -- Avenue

NSW, -

Plot Date Drawn By Ref: **KJM Homes** KJM2019-000 9/11/19 **Concept - Elevations**

Layout ID Scale Revision **Concept Plans** 1:100 1